

No commercial kitchen facility is complete without an Alvey® washer

The Alvey® Model SL-2S is a compact, pass through machine designed to wash pots, pans, and cooking utensils. The SL-2S features a wash grate tray and automatic hold down grid for light weight items with rotating stainless steel spray arms above and below the wash chamber.

#### **Features**

#### Wash Chamber Housing

- 27" wide by 30 1/2" deep by 28" high
- Holds up to 12 18" X 26" sheet pans
- Holds up to a 140 qt. mixing bowl
- Revolving stainless steel spray arms with stainless steel nozzles located above and below wash tray
- Adjustable nozzles located on bottom of wash chamber for hard to reach places
- Stationary rinse nozzles located above and below wash tray
- Rinse water used to replenish wash medium

#### **Wash Pump**

- 10 HP totally enclosed, fan cooled motor, horizontally mounted pump delivering 240 GPM at 55 PSI
- The wash spray arms are provided with easily removable nozzles and end caps for maintenance and cleaning
- Removable stainless steel front cover panel for easy maintenance and cleaning
- · Stainless steel wash and rinse piping

#### **Tank and Housing**

- Constructed of 14 gauge type 304 polished stainless steel
- 30 gallon capacity with stainless steel filter screens
- Drain valve with overflow pipe

#### Door

- Vertical opening/stainless steel
- Counter weighted for easy operation
- Door operated safety switch



#### **Control Panel**

- UL listed stainless steel panel
- Programmable cycles for light, medium, and heavy
- Electronic temperature control
- Digital temperature gauges

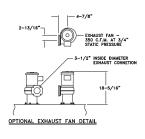
#### **Additional Features**

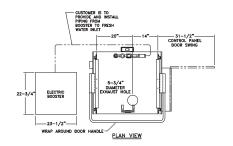
- NSF Certified
- Wash and rinse pressure gauges
- · Rinse line strainer
- Adjustable sanitary feet and wash grate tray
- · Automatic hold-down grid for light items

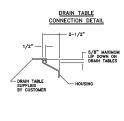


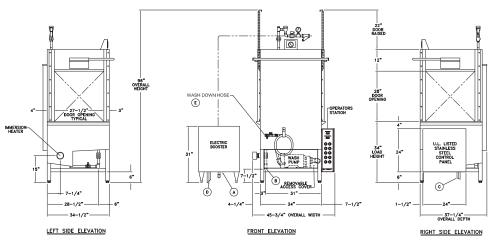


# **Detailed Dimensions**









# Accessories and optional equipment

- · Insulated housing
- · Wash down hose and nozzle
- Steam pressure regulator
- Door for front loading or corner installation
- Warm rinse heat booster for gas, electric or steam

### **Heating Options**

- Stainless steel steam heated coils
- Electric immersion heaters
- Gas burner (natural or propane)

### **Voltage Options**

- 208V
- 220/240V
- 460/480V

International options available

## **Optional baskets for Alvey® Model SL-2S**

Model #	Description	Products
R01078	Sheet pan/bun pan rack - (12) pockets	18" x 26" x 1" sheet pans
R01035	Steam table insert rack - (4) pockets	Full size 4" deep inserts
R01042	Cake pan/pie pan rack - (5) pockets	Pans 2-1/2" deep
B18311	Utensil basket with lid. 23"x 23' x 6"	Kitchen utensils
B18320	Miscellaneous pan basket. 23" x 23" x 10"	Pans 10" deep

